



# News & Updates

On Saturday, November 4th, the Chicago Department of Public Health will be offering influenza vaccinations **for no out-of-pocket cost** at Wright College (4300 N. Narragansett Ave.), Daley College (7500 S. Pulaski Rd.) and Englewood Whole Foods Market (832 W. 63rd St) from 9AM until 2PM.

Vaccination is the best way to protect against influenza infection and all Chicagoans aged six months and older are encouraged to get vaccinated. Chicagoans should ask their healthcare provider or pharmacist about vaccine availability. For those without a healthcare provider or whose healthcare providers do not have the influenza vaccine, a schedule of City of Chicago influenza vaccination clinics<sup>1</sup> is available on the City website and by calling 311. To locate the closest City of Chicago clinic or retail pharmacy, go to www.chicagoflushots.org.

## What is the risk?

Currently, the risk of influenza infection is low.

#### Are severe cases of influenza occurring?

For the week of October 22-28 2017, no influenzaassociated ICU hospitalizations were reported. During the past several seasons, the number of reported influenza-associated ICU hospitalizations begins to increase towards the end of November (**Figure 1**).

Which influenza strains are circulating? Data on influenza virus test results are reported by Chicago laboratories performing influenza RT-PCR. For the week of October 22-28 2017, with 6 laboratories reporting, 2 of the 509 (<1%) specimens tested for influenza were positive for influenza A (unknown subtype [subtyping not attempted or not all subtypes tested]) (Figure 2).

Since October 1, 2017, 8 of 2,018 (<1%) specimens tested for influenza have been positive; seven typed as influenza A (5 H3N2, 2 unknown subtype) and one typed as influenza B.

## How much influenza-like illness is occurring?

CDPH receives data from several hospitals in Chicago that provide emergent care, which report on a weekly basis the total number of emergency department visits, and of those visits, the number with influenza-like illness (ILI). ILI is defined as *fever of 100°F or greater and cough and/or sore throat.* Influenza-like illness is not lab-confirmed influenza, but is used to monitor emergency department and doctor's office visits for people with flu-like symptoms.

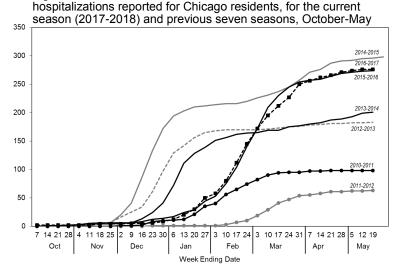
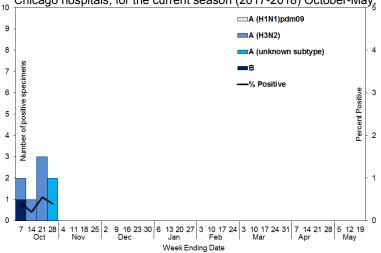


Figure 1. Cumulative number of influenza-associated ICU

Figure 2. Percent of specimens testing positive (by RT-PCR) for influenza by subtype as reported by local laboratories serving Chicago hospitals, for the current season (2017-2018) October-May<sub>e</sub>



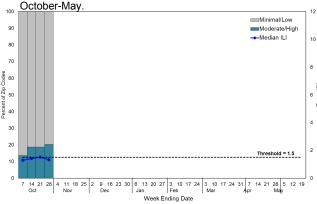
For the week of October 22-28 2017, with eight hospitals reporting, 2.1% of emergency department visits were due to ILI (Figure 3).

In addition to emergency departments, several outpatient clinics throughout Chicago participate in CDC's Influenza -like Illness Surveillance Network (**ILINet**) by also reporting on a weekly basis the total number of outpatient clinic visits, and of those visits, the number with influenza-like illness (ILI). For the week of October 22-28 2017, with 22 facilities reporting, 1.7% of outpatient clinic visits were due to influenza-like illness (**Figure 4**). **ESSENCE** is an electronic syndromic surveillance system used to monitor influenza-like illness by utilizing the chief complaints of patients visiting emergency departments. Currently, all Chicago hospitals submit data to ESSENCE on a daily basis, covering every emergency department visit in the city.

For the week of October 22-28 2017, 385 of the 23,592 (1.6%) emergency department visits among the 59 Chicago zip codes analyzed were due to influenza-like illness (ILI). Among age groups, children under five years of age had the highest percentage of visits due to influenza-like illness at 8.1%, followed by those 5-17 years of age at 3.0%; those 18-44, 45-64, and 65 and older were less than 1%.

**Figure 5** represents the percentage of emergency department visits due to influenza-like illness aggregated by patient zip code. For the week of October 22-28 2017, 47 of 59 (80%) zip codes had ILI activity levels in the minimal to low categories and 12 (20%) had ILI activity levels in the moderate to high categories; the median percent ILI was 1.3% with a range from <1% to 3.5% (**Figure 6**).

Figure 6. Percent of zip codes with minimal/low and moderate/high ILI activity levels and overall median ILI, Chicago, by week, for the current season (2017-2018),



#### Where can I get more information?

The Centers for Disease Control and Prevention's FluView<sup>2</sup> report provides national updates and trends related to the intensity of influenza activity across the United States, as well as detailed information on antiviral resistance, severity of illness, and other topics. Updates specific to Illinois<sup>3</sup> and Suburban Cook County<sup>4</sup> are also available online. Current and archived issues of the *Chicago Flu Update* can be found on the CDPH website section Current Flu Situation in Chicago<sup>5</sup>.

## **Reporting Information**

The Illinois Department of Public Health (IDPH) has issued influenza testing and reporting recommendations<sup>6</sup>; healthcare facilities can report

recommendations<sup>6</sup>; healthcare facilities can report cases to the Chicago Department of Public Health via the Illinois National Electronic Disease Surveillance System (INEDSS).<sup>7</sup> Figure 3. Percent of **emergency department** visits attributed to influenza-like illness based on manual reports by individual hospitals, Chicago, by week, for the current season (2017-2018) and previous three seasons, October-May.

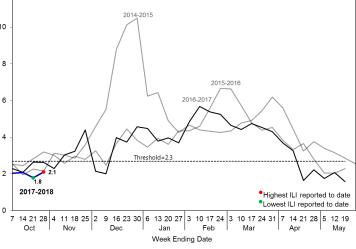


Figure 4. Percent of medically-attended **outpatient** visits attributed to influenza-like illness as reported by ILINet facilities, Chicago, by week, for the current season (2017-2018) and previous three seasons, October-May.

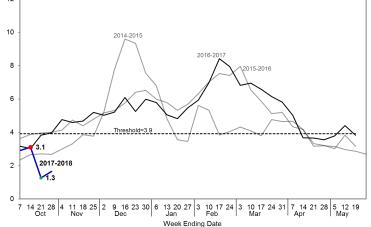
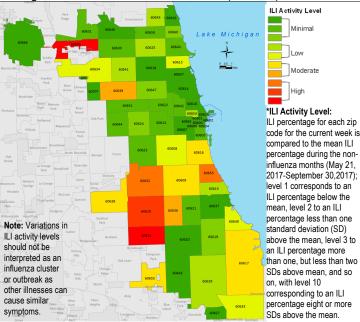


Figure 5. Influenza-like Illness (ILI) activity level by patient zip code determined by chief complaint data submitted to **ESSENCE**, Chicago, for week of October 22-28, 2017 (week 43).



<sup>2</sup>http://www.cdc.gov/flu/weekly/index.htm;<sup>3</sup>http://dph.illinois.gov/topics-services/diseases-and-conditions/influenza/surveillance;<sup>4</sup> http://cookcountypublichealth.org/data-reports/ communicable-diseases;<sup>5</sup>https://www.cityofchicago.org/city/en/depts/cdph/supp\_info/health-protection/current\_flu\_situationinchicago2011.html; <sup>6</sup> http://dph.illinois.gov/sites/default/files/ Page 2 of 2