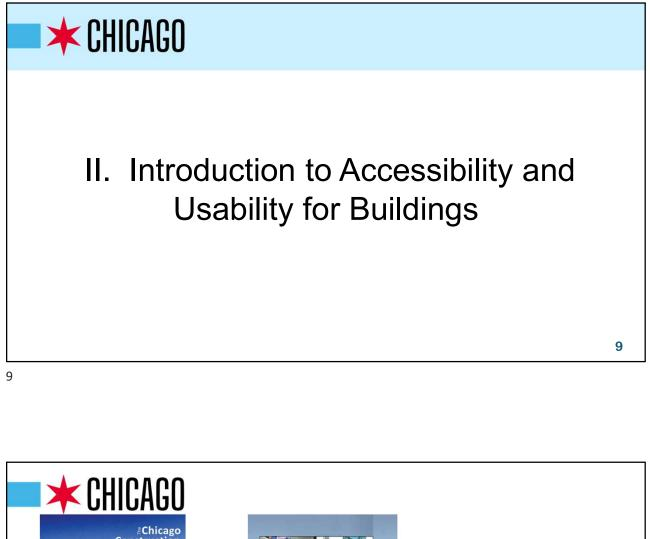



L S CHICAGO	I. SELF-CERTIFIED PROGRAM ELIGIBILITY				
Projects with Accessibility Code Compliance Requirements					
Qualified for Self-Certification Program	<b>Not Qualified</b> for Self-Certification Program				
<b>Group R-2 up to 8 dwelling units</b> *Unless prohibited as a condition of the funding by the Department of Housing or Department of Planning and Development	<b>Group R-2</b> buildings with more than 8 dwelling units & all Group R-2 projects that are prohibited as a condition of the funding by the Dept.of Housing or the Dept.of Planning and Development.				
*Projects requiring DPD approval such as Corridor projects may require a MOPD rev Also: projects with government funding s programs of the Chicago Department of H As such, they are not prohibited from enter	view meeting prior to permitting. uch as affordable housing through Housing.				

\_\_\_\_\_7

🔲 ≭ CHICAGO	To: From:	Memorandum [NAME] [TITLE] Department of Planning and Development Matthew Sepanik Architect IV Mayor's Office for People with Disabilities	PROGRAM ELIGIBILITY	
	Re: Self-Certification [NAME OF DEVELOPMENT/PROJECT] [ADDRESS]			
	Date:	[DATE]		
	The above-referenced project to be permitted will be on government-owned property or receiving government construction funding. The project must obtain preliminary permit plan approval from MOPD, it's design must comply with the accessibility requirements of the Chicago Building Code, set forth at 148-11, all other codes and regulations referenced therein, including but not limited to ICC A117.1-2009, the 2018 Illinois Accessibility Code and meet the requirements of Section S04 of the Rehabilitation Act of 1973. After reviewing the plans provided to MOPD and meeting with the accessibility code sing under the following conditions: • All changes and corrections discussed in the meeting minutes submitted by the architects are made in accordance with the above-referenced accessibility codes and			
		ulations.		
	<ul> <li>The project will be subject to an accessibility inspection as indicated below</li> <li>         This project is required to obtain a CPS inspection prior to occupancy.     </li> <li>         This project is subject to an MOPD accessibility inspection prior to occupancy. The architect is responsible to contact         MOPDCompliance@cityofchicago.org prior to completing framing for first inspection.     </li> </ul>			
	Cc: Tho	mas Ciesielski – Deputy Commissioner of Compliance, Accessibility Compliance Unit - MOPD	8	







The accessibility provisions of the Chicago Building Code and Chicago Building Rehabilitation Code focus on

scoping requirements.

Scoping provisions describe what, where and to what degree

accessibility must be provided.

Example: I	able 1106.1			
	TABLE 1106.1 ACCESSIBLE PARKING SPACES			
TOTAL PARKING SPACES PROVIDED IN PARKING FACILITIES	REQUIRED MINIMUM NUMBER OF ACCESSIBLE SPACES			
1 to 25	1			
26 to 50	2			
51 to 75	3			
76 to 100	4			
101 to 150	5			
151 to 200	6			
201 to 300	7			
301 to 400	8			
401 to 500	9			
501 to 1,000	2% of total (rounded up to the nearest whole number)			
1,001 and over	20, plus one for each 100, or fraction thereof, over 1,000			

11



B

R





## 🛛 样 CHICAGO

- Stairways CBC Section 1011
  - <u>Not</u> part of the accessible route into the building
  - Part of the accessible means of egress out of the building with assistance
  - Mainstreamed requirements with no reference to ICC A117.1.
- Safety provisions for persons with mobility and visual impairments addressed in CBC.






## 🛛 ≭ CHICAGO

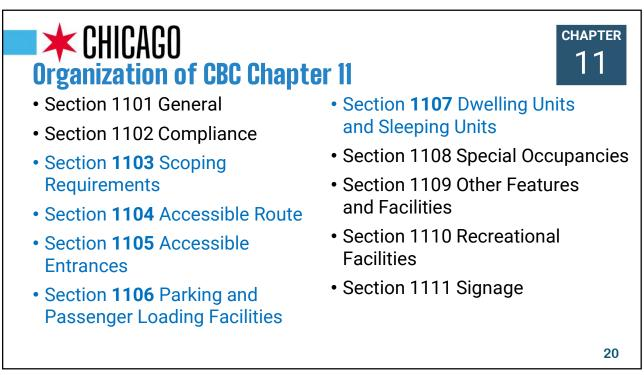
### **Important Scoping Requirement**

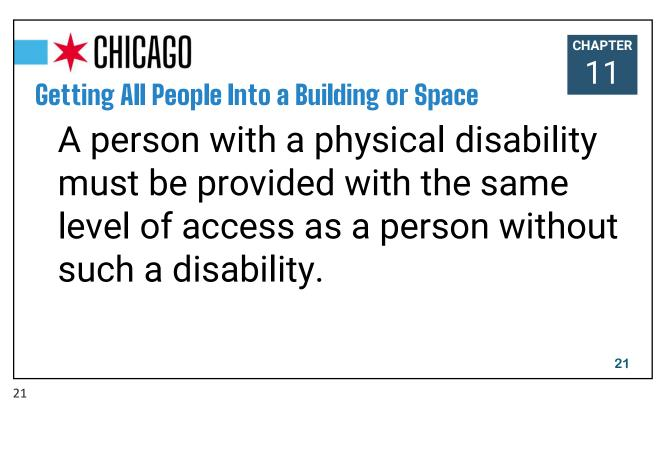
<u>Section 1103.1</u> Sites, buildings, structures, facilities, elements and spaces, temporary or permanent, shall be accessible to individuals with disabilities.

<u>Commentary:</u> The building code establishes a fundamental requirement for everything to be accessible. It then allows for accessibility to be reasonably reduced or exempted, only where specifically identified by provisions of the building code, such as Section 1103.3 (General exceptions).

≭ CHICAGO **Important Scoping Requirement** Appendix E – Supplementary Accessibility Requirements Items in Appendix E were included to help coordinate the building code with the Americans with Disabilities Act (ADA). These items are not typically addressed in the building code. Appendix E is adopted and enforceable by the City. Appendix E includes: ٠ **Communication features** Laundry equipment Mailboxes (public & commercial, not multifamily res.) ATMs, depositories, vending machines Telephones Signage identifying permanent rooms and spaces Transportation facilities 



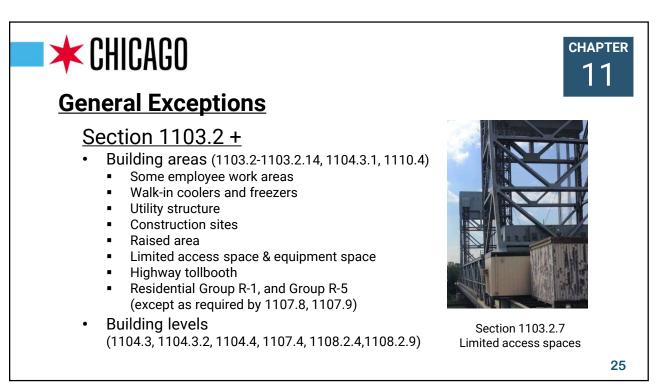


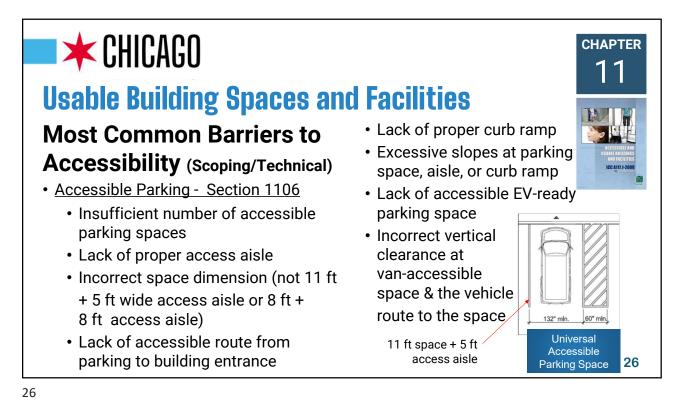








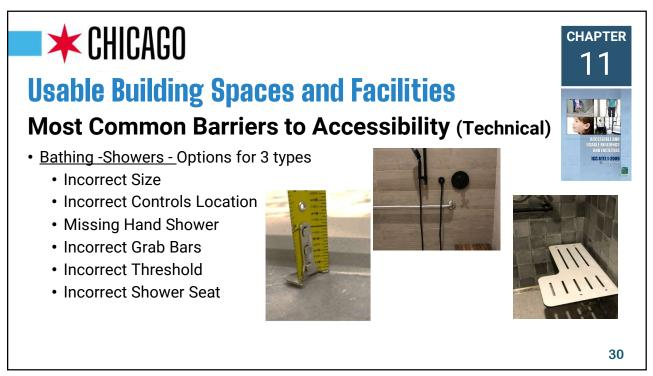


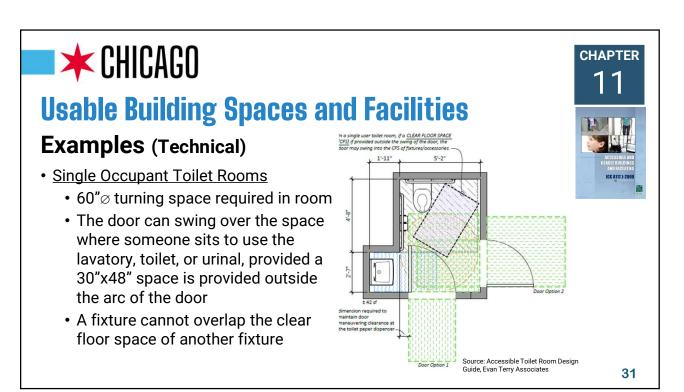












# 🗰 CHICAGO

## **Usable Building Spaces and Facilities**

## What's new?

- All-Gender Toilet Rooms 18-29-403.2.1 Nonseparate facilities
  - In October 2021, a series of amendments to the Chicago Plumbing Code took effect, including provisions for non separate facilities.

### 18-29-403.2.1 Nonseparate facilities

containing at least th ets and two lavatories is ed to serve all persons, regardless of their sex or gender, it shall comply with the ements of Sections 18-29-403.2.1.1 through 18-29-403.2.1.5.

18-29-403.2.1.1 Number of fixtures. Fixtures in nonseparate toilet facilities shall count toward but not reduce the minimum number of water closets and lavatories required by Section 18-29-403.1.2.

18-29-403.2.1.2 Water closet compartments. Each water closet shall be located in an individual compartment containing no other plumbing fixtures and complying with Sections 18-29-403.2.1.2.1 through 18-29-403.2.1.2.3.

### 18-29-403.2.1.2.1 Enclosure

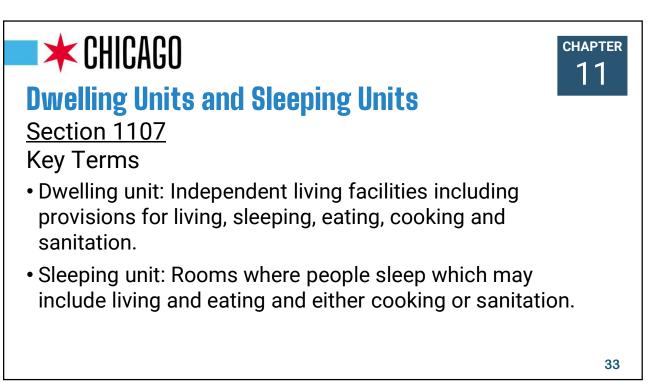
18-23-493.2.1.2.1 Enclosure. Each compartment shall be enclosed with solid walls or partitions. Each compartment shall have a single door. When the door is closed, there shall be no gaps in the enclosure between 4.5 inches (114 mm) and 7 feet (2134 mm) above the floor. Portions of the enclosure other than the door shall extend to at least 9 feet (2743 mm) above the floor or to 2 inches (51 mm) below the ceiling, whichever is less. Compartments may be fully enclosed.

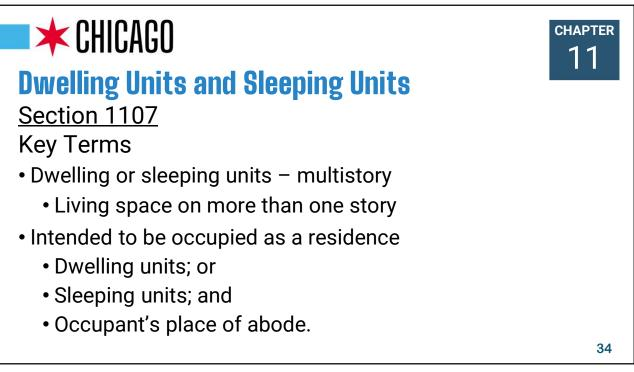
### 18-29-403.2.1.2.2 Lock.

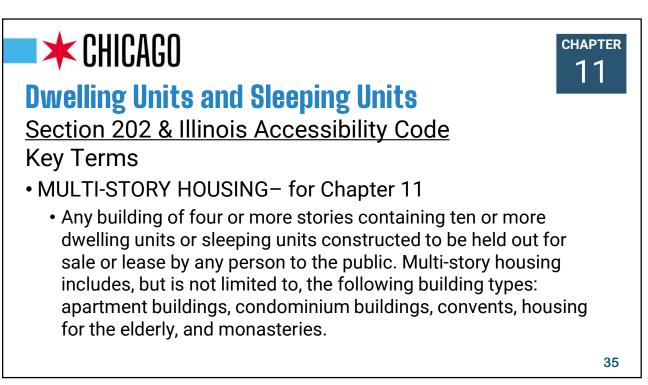
The door to each compartment shall have a locking mechanism controlled by the occupant. When engaged, the locking mechanism shall visually indicate to those outside the compartment that the compartment is occupied.

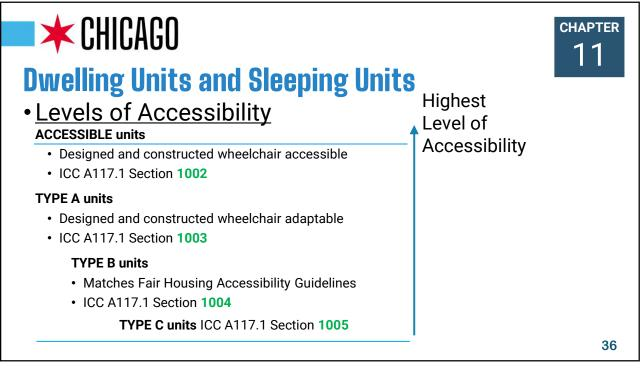
### 18-29-403.2.1.2.3 Waste receptacle. Each compartment shall contain a covered waste receptacle

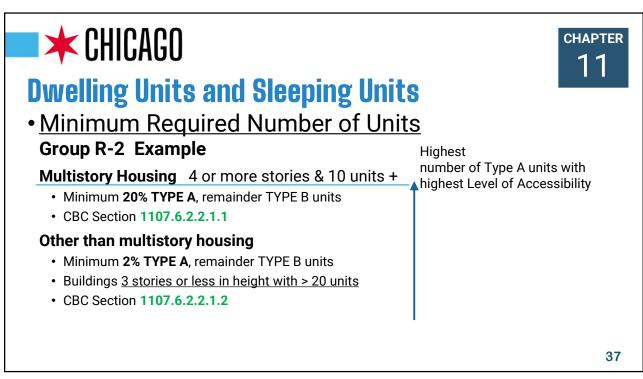
CHAPTER

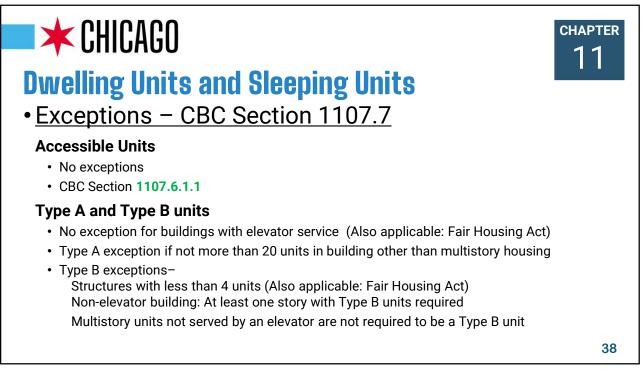


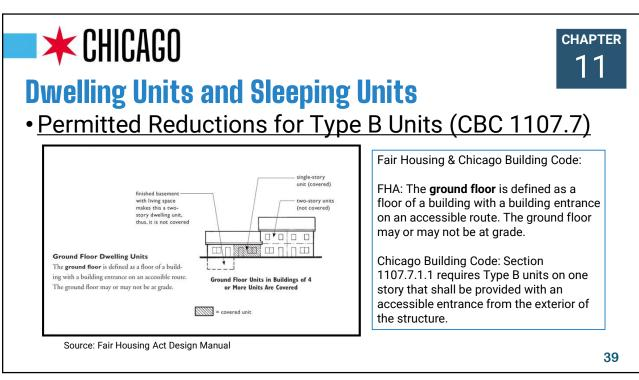


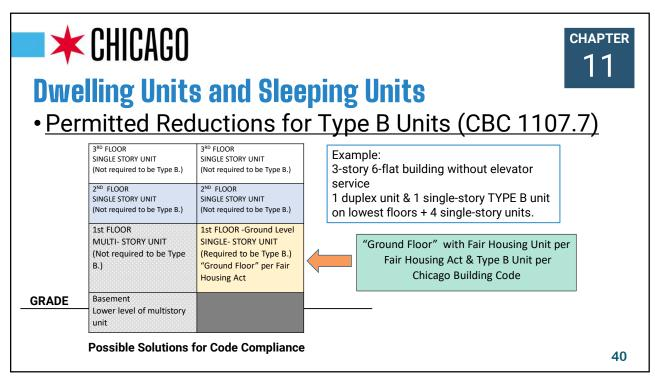














IV. Appendix E of the 2019 Chicago Building Code –Supplementary Accessibility Requirements **Overview** 

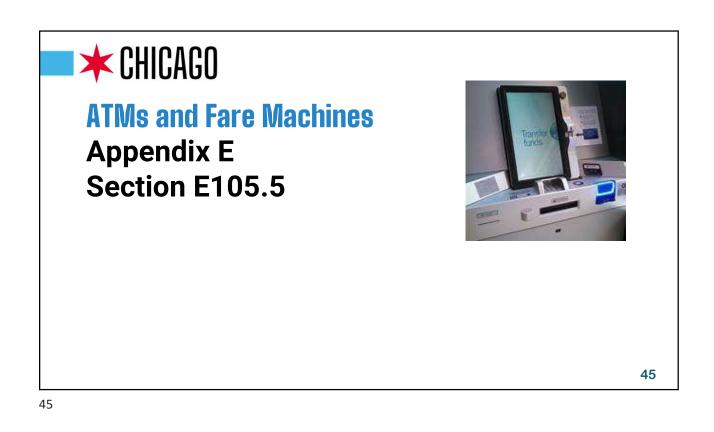
# **\*** CHICAGO

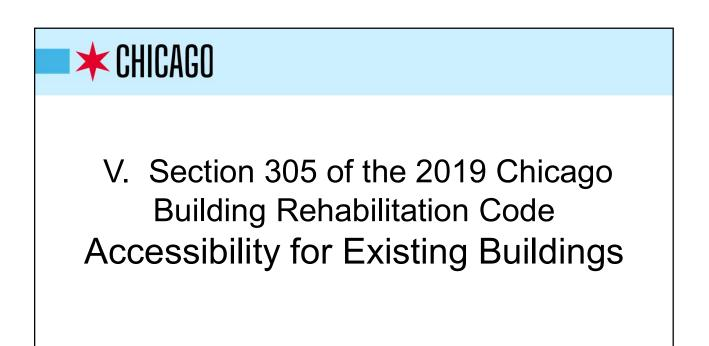
- Communication features
- Laundry equipment
- Mailboxes
- ATMs, depositories, vending machines
- Telephones
- Signage identifying permanent rooms and spaces
- Transportation facilities

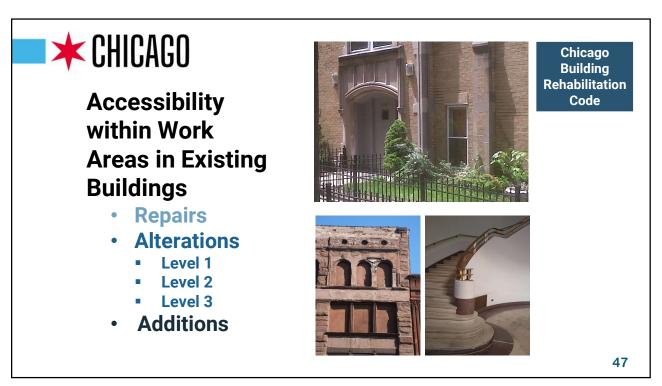
42



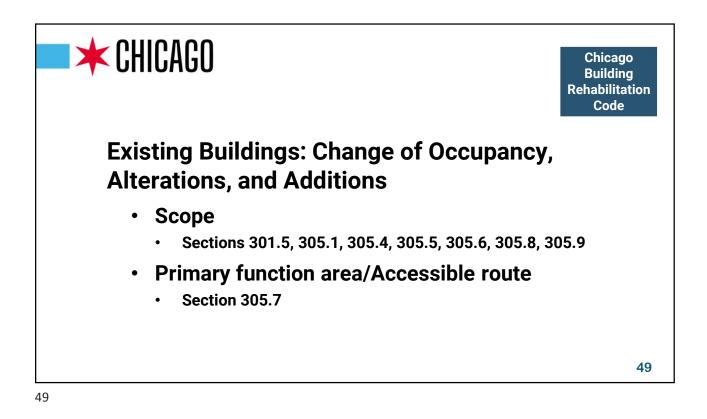


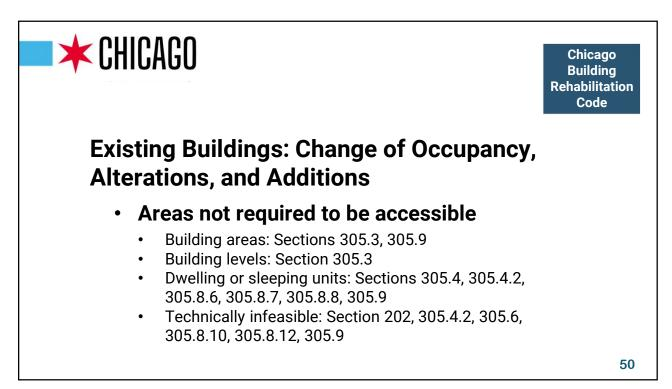




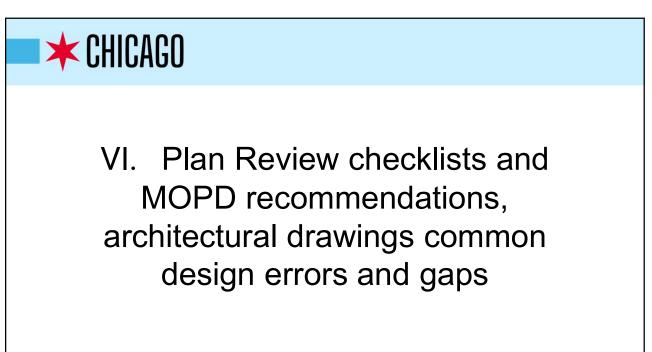










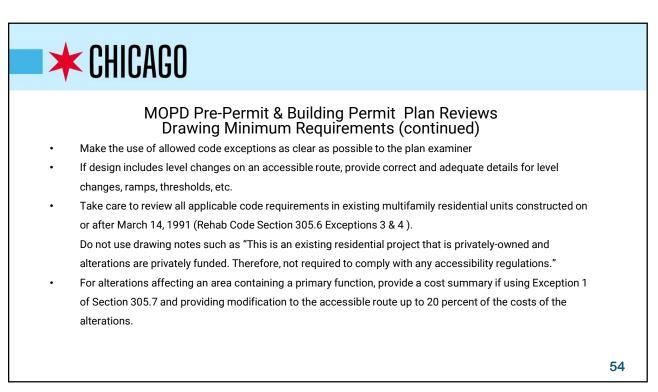


## \star CHICAGO

### MOPD Pre-Permit & Building Permit Plan Reviews Drawing Minimum Requirements

- Site plan with accessible route
- Show new vs. existing construction and work areas for alterations & additions
- Provide code data indicating correct edition of CBC, 2018 Illinois Accessibility Code, 2010 ADA Standards (or N/A), ICC A117.1-2009, and when applicable, Fair Housing Act (with safe harbor) and UFAS (for multifamily residential projects)
- Indicate correct door maneuvering clearances, clear floor spaces, turning spaces, and fixture clearances on the floor plans
- Indicate running and cross slopes for accessible routes on the civil or architectural site plans
- Do not copy and paste ICC A117.1-2009 or IAC illustrations that are not relevant to the project
- For multifamily residential projects, reviews of minimum requirements for Type A, Type B, Type C dwelling units and units with support for visible alarm notification appliances will be more effective if plans include a Unit Matrix and unit floor plans are clearly labeled by type

53



<b>K</b> CHICAGO	
THE MOST COMMON ACCESSIBILITY DESIGN ERRORS	
1 No accessible route to streets and sidewalks	
2Parking access aisle not part of the accessible route	
3 Incorrect number of accessible or van-accessible parking spaces	
4No directional signage at inaccessible entrances	
5 Insufficient number of accessible entrances	
6 Heavy exterior doors must still be accessible.	
7 Misinterpretation for "work areas".	
8 Employee common use areas must be fully accessible.	
9 Visual alarms are required whenever audible provided.	
10 Lack of fixed assembly seating on aisles with removable (or no) armrests	
11 Assistive listening system not provided in assembly areas	
12 Protruding object requirements apply to ALL circulation paths	
13 "Elevator exemption" not an exemption from any other accessibility requirements	
14No areas of refuge when required	
15 Alteration project ignores path of travel modification requirements	
16 Cross slopes exceed 1:50 at sidewalks and walking surfaces	
17Accessible routes running slope exceeds 1:20 without provision for ramp requirements	55



