

CHICAGO PLAN COMMISSION

and

DEPARTMENT of PLANNING and DEVELOPMENT

EXECUTIVE ORDER 2017-2 UPDATE MINORITY AND WOMEN'S BUSINESS ENTERPRISE CERTIFIED CONTRACTORS AND LOCAL CITY RESIDENT EQUITABLE PARTICIPATION December 17, 2020

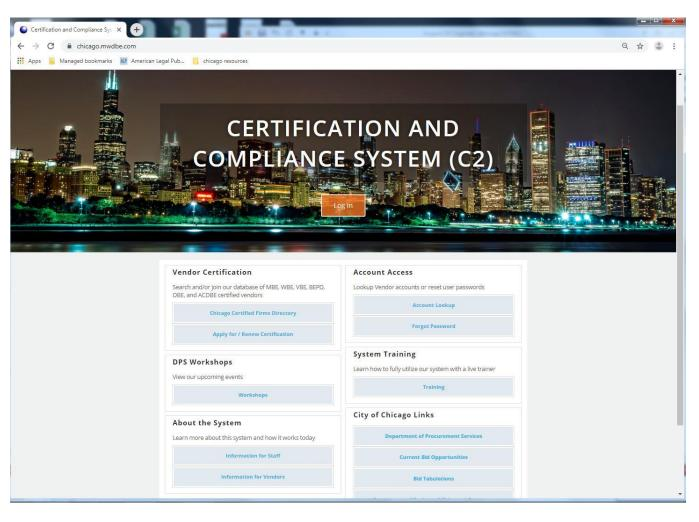


EXECUTIVE ORDER 2017-2 BACKGROUND

- Initiated in August 2017
- Established Participation Goals:
 - 26% MBE
 - 6% WBE
 - 50% City Resident Work Force (Local Hires)
- Resources/Support through DPD and Department of Procurement Services (DPS)



SUPPORT: ON-LINE REGISTRATION AND DATABASE





SUPPORT: ASSIST AGENCY LIST

PROCUREMENT SERVICES	CITY OF CHICA ASSIST AGENCY		
Agencies are comprised of not-for-profit agencies an at of small, minority and/or women owned businesses	d/or chamber of commerce agencies that represent the		
51 st Street Business Association *	Association of Asian Construction Enterprises *		
220 E. 51 st Street	5677 W. Howard		
Chicago, IL 60615	Niles, IL 60714		
Phone: 773-285-3401	Phone: 847-673-7377		
Fax: 773-285-3407	Fax: 847-673-2358		
Email: the51ststreetbusinessassociation@yahoo.com Web: www.51stStreetChicago.com Maintains list of certified firms: Yes	Email: nakmancorp@aol.com Maintains list of certified firms: Yes Provides training for businesses: Yes		
Provides training for businesses: Yes			
Austin African American Business Networking Assoc. 5820 W. Chicago Ave.,	Black Contractors United *		
Chicago, IL 60651	12000 S. Marshfield Ave.		
Phone: 773-626-4497	Calumet Park, IL 60827 Phone: 708-389-5730		
Email: aaabna@yahoo.com	Phone: 708-389-5730 Fax: 708-389-5735		
Web: www.aaabna.org	Email: bcunewera@att.net		
Maintains list of certified firms: No Provides training for businesses: Yes	Web: www.blackcontractorsunited.com		
Provides daming for obsinesses. Les	Maintains list of certified firms: Yes		
	Provides training for businesses: Yes		
Business Leadership Council	LGBT Chamber of Commerce of Illinois *		
230 W. Monroe Street, Ste 2650	3179 N. Clark St., 2nd Floor		
Chicago, IL 60606 Phone: 312-628-7844	Chicago, IL 60657 Phone: 773-303-0167		
Filline: 312-628-7843	Fax: 773-303-0168		
Email: Karen.r@businessleadershipcouncil.org	Email: iholston@lgbtcc.com		
Web: www.businessleadershipcouncil.org	Web: www.labtcc.com		
Maintains list of certified firms: Yes Provides training for businesses: Yes	Maintains list of certified firms: Yes Provides training for businesses: Yes		
Chatham Business Association Small Business Dev.*	Chicago Minority Supplier Development Council Inc. *		
800 E. 78 th Street	105 W. Adams, Suite 2300		
Chicago, IL 60619	Chicago, IL 60603-6233		
Phone: melindakelly@cbaworks.org	Phone: 312-755-2550		
Fax: 773-855-8905	Fax: 312-755-8890		
Email: melindakelly@cbaworks.org Web: www.cbaworks.org	Email: <u>pbarreda@chicagomsdc.org</u> Web: <u>www.chicagomsdc.org</u>		
Maintains list of certified firms: Yes	Maintains list of certified firms: Yes		
Provides training for businesses: Yes	Provides training for businesses: Yes		
Chicago Urban League *	Chicago Women in Trades (CWIT)		
4510 S. Michigan Ave.	2444 W. 16" Street		
Chicago, IL 60653	Chicago, IL 60608 Phone: 773-942-1444		
Phone: 773-624-8810	Phone: 773-942-1444 Fax: 312-942-1599		
Fax: 773-451-3579	Email: jvellinga@cwit2.org		
Email: sbrinston@thechicagourbanleague.org Web: www.cul-chicago.org	Web: www.chicagowomenintrades2.org		
Web: www.cul-chicago.org Maintains list of certified firms: Yes	Maintains list of certified firms: No		
Provides training for businesses: Yes	Provides training for businesses: Yes		

*Prime Contractors should contact with subcontracting opportunities to connect certified firms.

Rev. Oct 2017



Plan Commission – MBE/WBE & Local Hiring by Year

PROJECTS APPROVED BY PLAN COMMISSION THROUGH NOVEMBER 2020						
Year	Total PDs	Total Project Costs	Total Const'n Jobs	Projected MBE Value (@26%)	Projected WBE Value (@6%)	Local Hires
2017	15	\$715,398,330	3,276	\$186,503,564	\$43,923,899	1,637
2018	60	\$16,717,500,000	48,812	\$4,419,165,000	\$1,031,690,000	24,403
2019	46	\$8,315,726,720	20,145	\$2,177,488,946	\$500,843,602	12,182
2020	48	\$4,490,330,000	21,704	\$1,168,785,800	\$269,614,800	10,061



Plan Commission Approvals – Through November 2020

- 169 Projects
- \$30,238,955,050 in Total Estimated Project Costs
- 93,937 Construction Jobs
- IOO% of the Projects Committed to meeting the goals:
 - 26% Minority Business Enterprise Participation
 - 6% Women Business Enterprise Participation
 - 50% City Resident Hiring



Part II Permit Review Data – Through November 2020

- 82 Part II Zoning Reviews completed
- \$6,281,337,633 in Total Estimated Project Costs
- 19,028 Estimated Total Construction Jobs
- Proposed Participation Levels at Part II Review:
 - 24.9% Minority Business Enterprise Participation
 - 5.8% Women Business Enterprise Participation
 - 48.2% City Resident Hiring (including 4.2% from Ward)



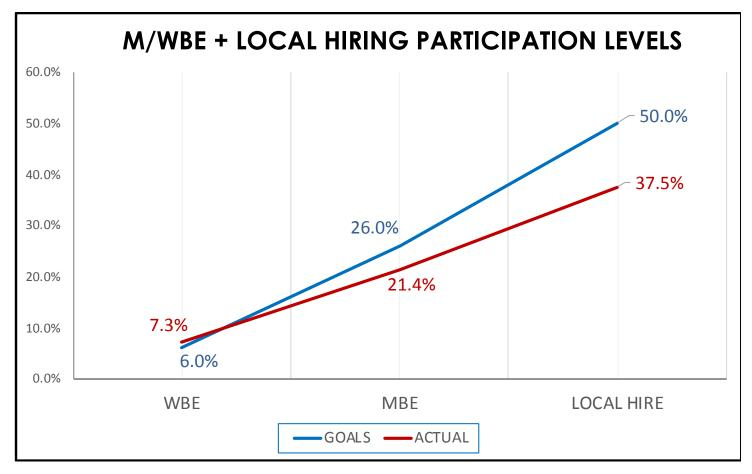
Certificate of Occupancy (COO) Data – Through November 2020

- 20 Final COOs issued (+ 8 Partial COOs)
- 14 Final Reports Filed to date
- Final Participation Levels at COO (based on 14 filed reports):
 - \$634,335,919 Total Project costs
 - 21.4% MBE Participation (\$52,082,339value of work)
 - 7.3% WBE Participation (\$9,369,640 value of work)
 - 37.5% City Resident Hiring (including 89 Ward residents)

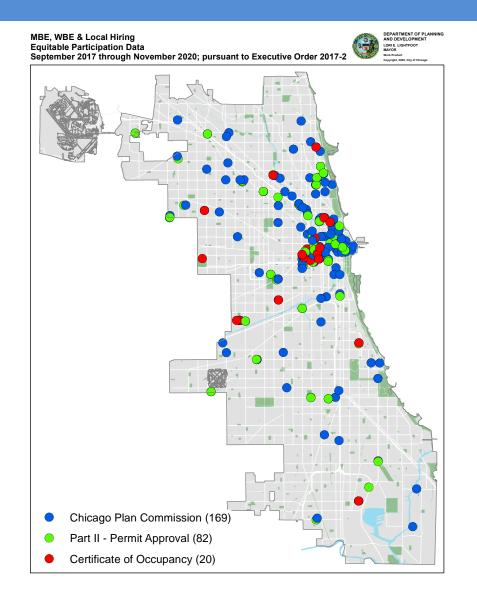


M/WBE & Local Hiring Comparison

Based on Data from Final Reports filed through 11/30/2020









QUESTIONS + DISCUSSION